

CONTENTS

INTRODUCTION TO GARDEN ROOMS		
WHY CHOOSE A GARDEN ROOM?	4	
THE PERFECT PLACE TO RETREAT	6	
WHAT WILL YOU USE YOURS FOR?	8	
THE RANGE		
RANGE OVERVIEW	10	
NEW CLADDING OPTIONS	11	
KYUBE GARDEN BUILDINGS		
OVERVIEW	12	
KYUBE¹ TIMBER FRAME GARDEN ROOMS	14	
KYUBE ² STEEL FRAME GARDEN ROOMS	18	
KYUBE INTERIOR PACK	22	
KYUBE STORAGE ADD-ON	24	
MAKE YOUR SPACE YOUR OWN	26	
CHOOSE YOUR SIZE OPTIONS	28	
RANGE COMPARISON	30	
SUSTAINABILITY	32	
USEFUL INFORMATION		
PEACE OF MIND INCLUDED AS STANDARD 35		



ARE YOU LOOKING FOR A PLACE TO ESCAPE?





Your home is your sanctuary. But you may be looking to add some additional space, or just looking for an area to breakaway to. Maybe your kids have become teenagers and need space to hang-out with friends. Perhaps you've taken up a new hobby, and you need somewhere you can be creative. Or maybe you've found yourself working from home, and you need a quiet space to escape to.

Moving home or extending is an option, but it's an expensive one. And one that can take months and months of hard work and disruption. And you might not want to move anyway, if you love where you live.

So, what's the solution? A garden room.

WHY CHOOSE A GARDEN ROOM? ADD MORE SPACE TO YOUR HOME

A garden room is a quick and cost-effective way to add more space to your home.

It isn't just a timber shed or summerhouse. It's so much more than that.

doors and windows, insulation, lighting and electrics

Think of it like a room in your home – except, it's in your garden. A proper room you can comfortably enjoy all year round. With double-glazed

And depending on your choices, you can even have the inside kitted out with flooring, cladding and skirting boards.

Why choose a garden room?

- Costs less than moving or extending your home
- Installation can take as little as 2 days

A room you can use all year round

- No planning permission needed*
- Low maintenance exterior finishes
- Double glazed doors and windows

- Delivered to your home in as little as 8 weeks
- Adds value to your property while creating more space
- Guaranteed for up to 10 years. Built to last longer.

*On rare occasions planning permission is required, for example, if you live in a conservation area or listed building. Please see page X for more information.



THE PERFECT PLACE TO RETREAT YOUR GARDEN

When you need more space, using your garden is the simplest solution. By adding a garden room, you get the extra room you need and make the most of your garden all year round.

Our garden rooms are designed to blend seamlessly into their surroundings. Their stunning

contemporary design and colours, taken from nature, make them a beautiful addition to your garden.

It's also a well-known fact that being in nature helps to improve our well-being. So, there's no better place to go when you want to escape. Make your dream a reality...
...the possibilities are endless.

















GARDEN ROOMS

WHAT WILL YOU USE YOURS FOR?

A PLACE TO WORK



Whatever type of work you do, a garden room is the perfect place to do it. It's a quiet space to go, away from the distraction of kids, pets and housework. Helping you to be productive and look professional when working with clients too. Then, at the end of the working day, you can physically and mentally 'shut the door' on work, leaving your home and mind clear to relax for the evening.

A PLACE TO RELAX



Whether you'd love a place to hideaway on your own or as a couple, some extra space for the teenagers or somewhere to entertain friends, a garden room is the answer. And the possibilities are endless... Imagine having a home cinema, your very own bar, a games room, a kids' playroom or a cosy den just at the bottom of your garden. Bliss!

A garden office provides a comfortable and functional place to make home working enjoyable.

A **garden room** gives you the extra space you need to play and relax.

A PLACE TO EXERCISE



A garden gym is the ideal solution to help you reach your health and fitness goals. Imagine working out, in the privacy of your own space, without having to share equipment with strangers. And it's available to you 24/7. You don't have to drive there, and you'll save a fortune on gym membership. Bonus!

Our garden rooms have sturdy flooring to withstand the weight of any heavy gym equipment. And the flush-fit walls are tough against the knocks and bashes that would damage plastered walls. So, whether you love the cross trainer, free weights or a bit of yoga, our garden rooms have got you covered.

A garden gym gives you the flexibility to workout out when you want, how you want.

A PLACE TO CREATE



Having the space to indulge in a hobby doesn't have to be a luxury. Whether your passion is painting, playing music, sculpting or building model aeroplanes, a garden building is a great place to do it. You'll have space to store your equipment, keeping your home clutter-free. And our fitted interior options come with easy to clean walls and floors. So, you can make as much mess as you like, without worrying about damage.

A garden studio gives you the space to let your imagination go.

THE RANGE

KYUBE GARDEN ROOMS

The beautiful Kyube range comes in a choice of two frame options, although they look very similar. They're available in a range of sizes, with various window and door options to suit any size and shape of garden. Every one of our Kyube garden rooms is individually designed and made in the UK by our specialist team.

KYUBE¹

TIMBER FRAME GARDEN ROOMS



Kyube¹ has a timber frame construction, with exterior cladding in a choice of six colours. The inside walls are unfinished, giving you the freedom to create your own interior look or add insulation and the <u>optional</u> interior décor pack for a solution that's ready to use.

See page 14 for more details.

KYUBE²

STEEL FRAME GARDEN ROOMS



Kyube² has an insulated steel frame construction, with exterior cladding in a choice of six colours. The inside walls are finished with OSB as standard. Or you can also choose to add an interior décor pack that includes internal cladding, vinyl flooring and skirting.

See page 18 for more details.









KYUBE GARDEN ROOMS

OVERVIEW

Enjoy your garden more with a Kyube garden room. Its stylish, modern design comes in a choice of six New England colours to blend beautifully with its surroundings.

There are two Kyube rooms to choose from. Kyube¹ has a pressure treated timber frame, and Kyube² has an insulated steel frame. On both options, the exterior is covered with low-maintenance composite cladding. So, in appearance, they look very similar.

While the inside of Kyube¹ is left unfinished as

standard, Kyube² has OSB interior walls, with the option to upgrade to an interior décor pack.

Kyube... plus a little bit extra

Do you love the Kyube's double doors but don't like the idea of your valuables being seen? That's why we created the Kyube side storage option. The add-on extends out from the side of your Kyube and provides an extra room for storage that's accessed through a single double-glazed or unglazed door.









(V) 10 YEAR GUARANTEE

DURABLE AND LONG-LASTING



Two frame options

Choose from our timber or steel framed buildings, each with their own unique features



Low maintenance exterior

Our patented composite external cladding in a choice of six New England colours



Double glazing

We use the very best double-glazing on all doors and windows. Market-leading thermal efficiency for all year round use





Make an entrance

Choice of French, sliding patio or bi-fold doors and optional windows to let natural light in



Colour matched windows

Choose from the optional corner or side windows which co-ordinate perfectly with our doors



Side storage option

We offer the option to add an annex add on for all those items you want to keep out of sight



Peace of mind as standard

Fully guaranteed for your peace of mind.

KYUBE¹

TIMBER FRAMED GARDEN ROOMS

The modern natural appearance of Kyube¹ makes it an attractive addition to any garden. It has a pressure treated timber frame, covered with low-maintenance composite cladding.

And if you want more flexibility on your interior finish, this is the best choice. The inside is a blank canvas of timber walls and floor, ready to add your own finish. Alternatively, opt for an insulated and boarded finish and customise with our optional interior pack option.

There are six size options available, ranging from our smallest at $3.6m \times 2.55m$ to our largest at $4.8m \times 3.75m$.

Choose French, patio or bi-fold doors. Plus, you have the option to add an extra corner window to let in more light in conjunction with our French doors.

Guaranteed for your peace of mind



10-years guarantee on the garden room



5-years guarantee on the glass



3-years guarantee on the hardware

Choose from a range of options



Size options Available in six sizes plus a side storage add-on



Exterior colours Six composite claddin colour options



Door styles
Three door styles
to choose from



Door colours
Three door styles
to choose from









KYUBE¹

WHAT'S INCLUDED



Pressure-treated timber frame

For a long life room that's built to last



Maintenance-free composite cladding

Choose from six New England colours



Optional corner double-glazed window

Available when paired with a French door



Double-glazed French, sliding or bi-fold doors

Energy-efficient with a choice of three frame colours



Ultra-secure locks

A multi-point locking system keeps your things safe



Low maintenance weatherproof roof

EPDM rubber to withstand any weather



Electric kit included

Includes an electric kit which includes a consumer unit, power sockets and external lights



Unfinished interior with optional insulation and interior pack

Giving you the flexibility to create your own design

Choose from a range of door and window options:



1.4m wide (1.2m wide on 3.6m wide buildings)



600mm corner window (left/right/both sides)



2.4m wide (left/right opening)



FLEXIBILITY TO CREATE YOUR OWN INTERIOR LOOK OR ADD OPTIONAL INSULATION AND INTERIOR DECOR PACK





1.2m wide with single solid/glazed door

KYUBE²

STEEL FRAMED GARDEN ROOMS

Kyube² has a charming natural appearance that will look fabulous in any garden. It's built with a sturdy insulated steel frame, covered with low-maintenance composite cladding.

The interior has OSB finished walls included as standard. You can also upgrade by adding an interior décor pack that consists of a selection of luxury vinyl flooring, interior cladding and low-maintenance

skirting. This gives you a high-quality interior finish without the hassle of having to do it yourself.

There are six size options available, ranging from our smallest at $3m \times 2.5m$ to our largest at $6m \times 3m$.

Choose French, sliding patio or bi-fold doors. Plus, you have the option to add a side window to let in more light.

Guaranteed for your peace of mind



1O-years guarantee on the garden room



5-years guarantee on the glass



3-years guarantee on the hardware

Choose from a range of options



Size options Available in eight sizes plus a side storage add-on



Exterior colour Six exterior cladding colour options



Door styles Choose from three styles in a range of sizes



Frame colours
Three window and
door frame colours
to choose from



Decking step Four Decking Step colours in two style options



KYUBE²

WHAT'S INCLUDED



Framed in steel

For an ultra-sturdy and long-lasting building



Insulated walls and floor

For thermal efficiency and sound-proofing and all year round use of your space



Maintenance-free composite cladding

Choose from six New England colours



Canopy and stepped decking

An oversized low maintenance roof with a canopy and a stepped deck in a range of four colours providing the perfect entrance



External lighting

High quality stainless steel exterior lights are supplied to light up your building for the perfect ambience



Optional interior pack

Choose from our carefully selected interior options to create a bespoke building that's ready to go



LED lighting

Energy efficient lighting to create the perfect lit environment in your bespoke space.



Electric pack

Our interior electric pack provides the option to have a fully powered up garden building with sockets and lighting

Choose from a range of door and window options:



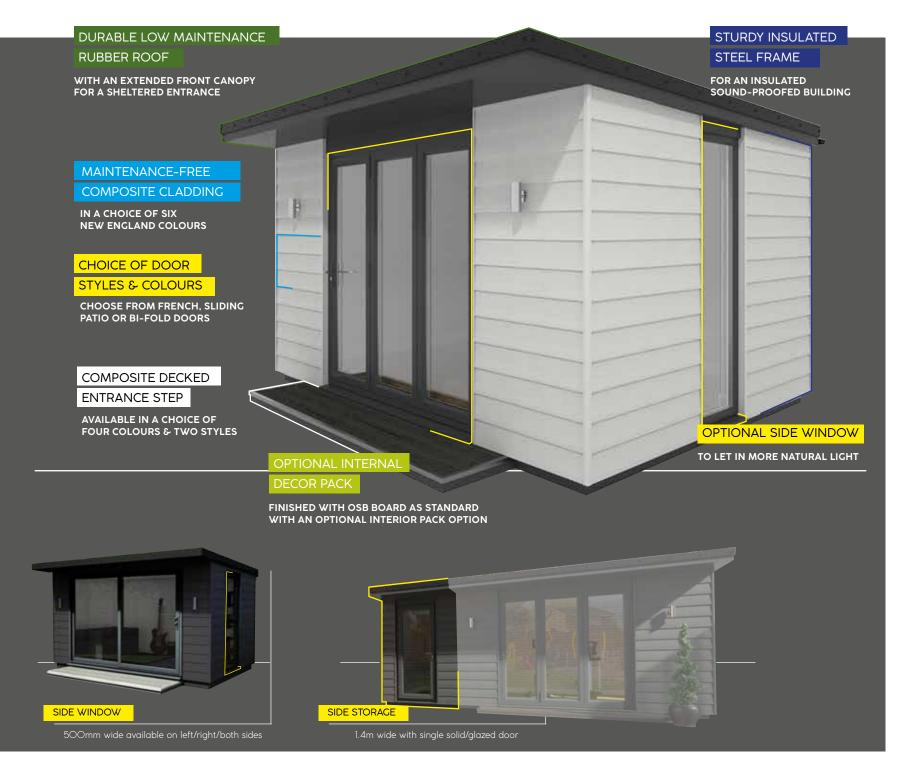
1.4m wide on 3m wide models only



2.4m wide (left/right opening)



2.4m wide (left/right outward opening)



KYUBE

THE KYUBE INTERIOR PACK

Our Kyube² steel framed garden rooms come with OSB lined interior walls as standard and there's an option to add this to our Kyube¹ timber framed rooms. However, you have the option to upgrade your room with an Interior Décor Pack to complete the finish. So, your space will be ready to use as soon as it's installed.

What's Included



Wall cladding

Panelled walls are the perfect way to create a cosy atmosphere in your garden room. They're incredibly durable and easy to clean.

Choose from four classic colours and textures: fun wood, loft brick, brown slate and light wood.



Luxury vinyl tile flooring

Vinyl flooring is ideal for garden rooms as it's easy to clean and slip and water-resistant. Its hard-wearing and durable surface means it will last for years. And the added sound and heat insulating properties will help your room feel snug all year round.

Choose from three beautiful wood effect colours: Huntsville, Cleveland and Fontana.




Recycled PVC-U skirting

A skirting board puts the final finishing touch to your garden room. It's PVC-U surface will never need sanding or painting. All it needs is an occasional wipe down with soapy water to keep it looking it's best.

Choose from three stunning colours: English oak, white satin and anthracite grey.

CREATE YOUR PERFECT INTERIOR







Kyube... plus a little bit extra

Do you love the Kyube's double doors but don't like the idea of your valuables being seen? That's why we created the Kyube side storage add-on. The add-on extends out from the side of your Kyube and provides an extra room for storage that's accessed through a single double-glazed or unglazed door and is available as an option all Kyube garden rooms.



MAKE YOUR KYUBE YOUR OWN CHOOSE FROM A RANGE OF OPTIONS







CLADDING

DOORS / WINDOWS

DOOR FURNITURE







DECKING STEP

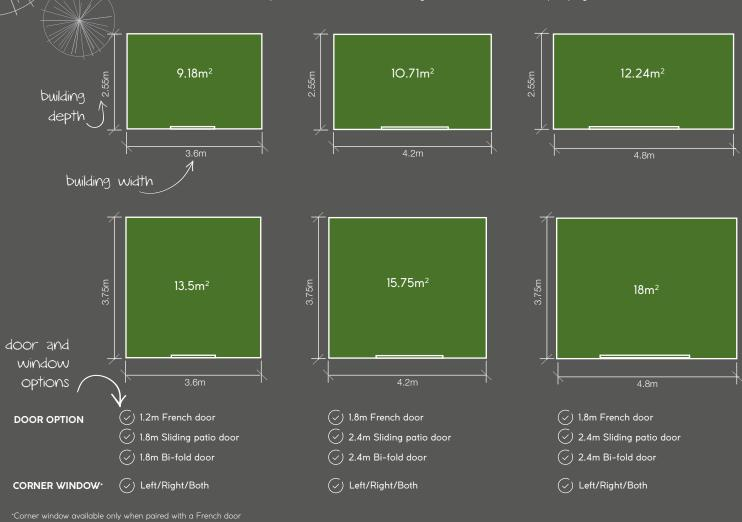
KYUBE² ONLY

INTERIOR CLADDING
WITH INTERIOR PACK

FLOORING / SKIRTING

CHOOSE YOUR SIZE OPTIONS KYUBE¹

Choose from our six size options for our timber framed garden room and accompanying door and window choices.



KYUBE²

Choose from our eight size options for our steel framed garden room and accompanying door and window choices.



RANGE COMPARISON

KYUBE GARDEN ROOMS

FEATURES	KYUBE GARDEN ROOMS	
EXTERIOR	KYUBE¹ TIMBER FRAME	KYUBE ² STEEL FRAME
Foundations type	Concrete base recommended, ground screws	Concrete base recommended, ground scews
Frame construction	Pressure treated timber	Steel
External cladding	Coastline composite cladding in a choice of six colours	Coastline composite cladding in a choice of six colours
FSC certified timber	Yes	Yes
Side storage add-on	Optional – 1200mm with glazed or solid door	Optional – 1400mm with glazed or solid door
Insulation	Optional	Yes - Rockwool & PIR
Soundproofing	Optional	Yes - Rockwool
Roof material	Low maintenance EPDM rubber roof	Low maintenance EPDM rubber roof
Roof canopy	No	Yes - 500mm canopy
External lights	Yes	Yes
Decking	No	Decking step
Double-glazed door options	Sliding patio, bi-fold or French	Sliding patio, bi-fold or French
Double-glazed window options	Optional corner window with French door (left/right/both sides)	Optional side window (left/right/both sides)
Window and door frame material	PVC-U	PVC-U
Ultra-secure multi-point locking system	Yes	Yes
INTERIOR	KYUBE' TIMBER FRAME	KYUBE ² STEEL FRAME
Walls	Unfinished / Optional timber board with optional decor cladding	Timber board. Optional upgrade to decor cladding
Flooring	Unfinished / Optional timber board with optional luxury vinyl	Timber board. Optional upgrade to luxury vinyl
Ceiling	Unfinished / Optional timber board with optional decor clad ceiling	Timber board with decor clad ceiling
Skirting board	Optional PVC-U skirting	Optional PVC-U skirting
Electric pack	Yes	Yes
Electric sockets	Yes	Yes
Lighting	Yes	Yes









SUSTAINABILITY OUR GARDEN ROOMS

We're committed to producing high-quality products that reduce our impact on the environment. That's why we've worked hard to ensure that all of the materials used to make our garden rooms are ethically and sustainably sourced.

Sustainable window and door frames

The window and door frames on Kyube garden rooms include 50% end-of-life, recycled PVC-U. That means we lower carbon emissions by making less new plastic. And we reduce the amount of plastic that goes to landfill. And on Hub garden buildings, the window and door frames are made with foil-wrapped PVC-U.

FSC approved timber

All timber used in our Kyube garden rooms has been certified by the Forest Stewardship Council. They certify forests all over the world to ensure the wood meets the highest environmental and social standards

Composite cladding and decking

The cladding and the decking on Kyube are made from a 100% recyclable composite material. It's strong, long-lasting and maintenance-free surface will never need to be painted or treated with chemicals that are harmful to the environment.

Energy-efficient rooms

PVC-U frames, double-glazed glass, high-quality insulation and low-energy LED lights work together to reduce energy consumption and keep your bills down.

OUR WINDOWS & DOORS

PVC-U Windows and doors

PVC-U windows and doors have long been recognised as a durable, low-maintenance and energy-efficient option for your home. And now, they're recognised as the first choice material for sustainability too. And here's why:

PVC-U windows and doors can last for up to 35 years and be recycled up to 10 times. That means they have 350 years of re-use with minimal impact on the environment. And when you

consider that 95% of end-of-life PVC-U can be recycled, each year, tens of thousands of tonnes of waste are saved from going to landfill.

Kyube windows and doors are made with standard PVC-U and their A-rated double-glazed glass makes them highly energy-efficient. So, you'll get market-leading thermal efficiency for all year round use. That's good for your garden room, your pocket and the environment.



USEFUL INFORMATION PLANNING PERMISSION

We know, applying for planning permission to make changes to your home can be a lot of hassle that takes months to sort out. And we know you don't want to wait! That's why we've carefully designed our garden rooms so that planning permission isn't needed in 90% of cases.

We've achieved this by designing our garden rooms to meet and exceed building regulations. And we've built them to a height that falls within permitted development.

However, there are some rare exceptions to this. You may need planning permission if:

- you want to build in front of the principal elevation of your house (generally classed as the elevation containing the front door)
- vou live in a conservation area
- you live in a listed building
- your building takes the total area of land occupied by buildings to over half (not including the original dwelling house as it was in 1947)
- you or anyone else plans to live in the building

If you think you'll need planning permission, or if you're not sure, please consult your local planning office.

FOUNDATIONS

When you're buying a garden room, the foundations may be the last thing you think about. But, in reality, they're an essential feature. A strong, stable foundation is vital to ensure your garden building is supported for years to come.

We recommend installing garden buildings on a level concrete base or with ground screws.

What are ground screws?

Ground screws are huge screws that are bored deep into the ground. The heads of the screws protrude above the ground providing a stable, level surface for your garden building to be built upon.

PEACE OF MIND INCLUDED AS STANDARD

Kyube Garden Rooms

10 years

10-years guarantee on the garden room and the door frames 5 years

5-years guarantee on the glass

3 years

3-years guarantee on the door & window hardware

GARDEN ROOMS





Product specification is subject to change without notification. Please also note that colours shown are illustrative only, as the printing process does not allow 100% accurate colours to be reproduced.